



TRF Challenges of Tomorrow



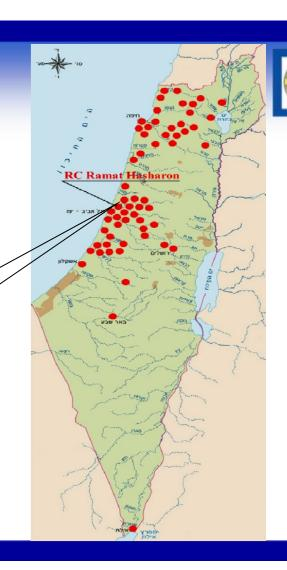


LIRVA



Rotary District 2490 Israel

RC Ramat Hasharon









District Structure

District Rotary
Foundation
Committee
Chair

PolioPlus Subcommittee

Grants Subcommittee

Fundraising Subcommittee







"Doing good in the World"

Arch Klumph






THE WORLD NEEDS ROTARY



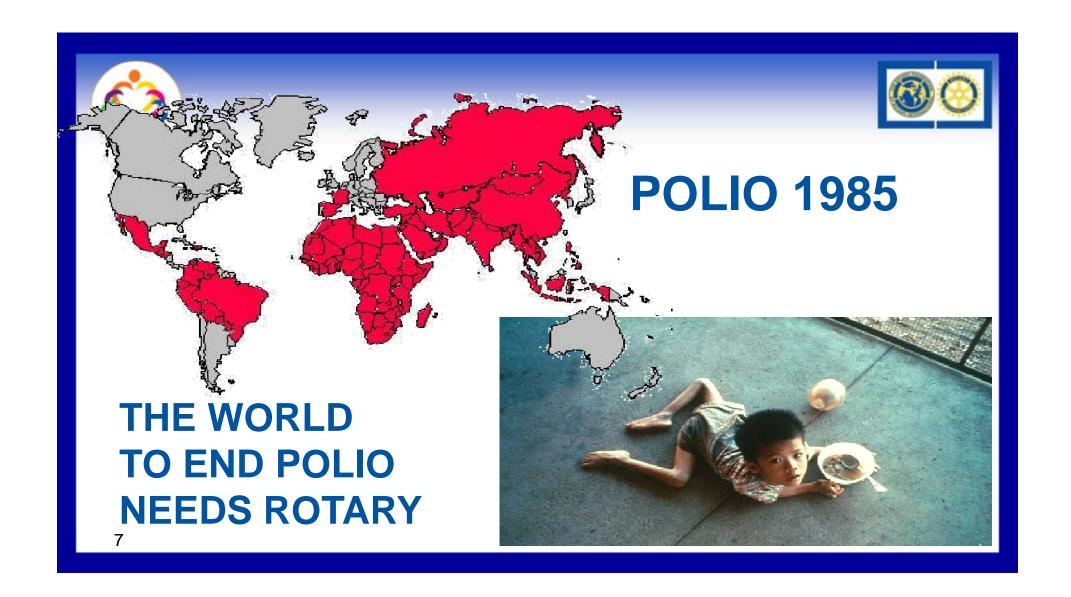








Rotary Projects















Group Study Exchange











Rotary Alumni

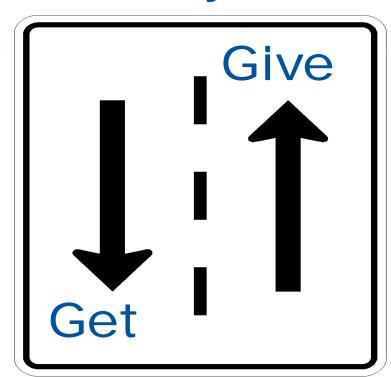








Two way road:







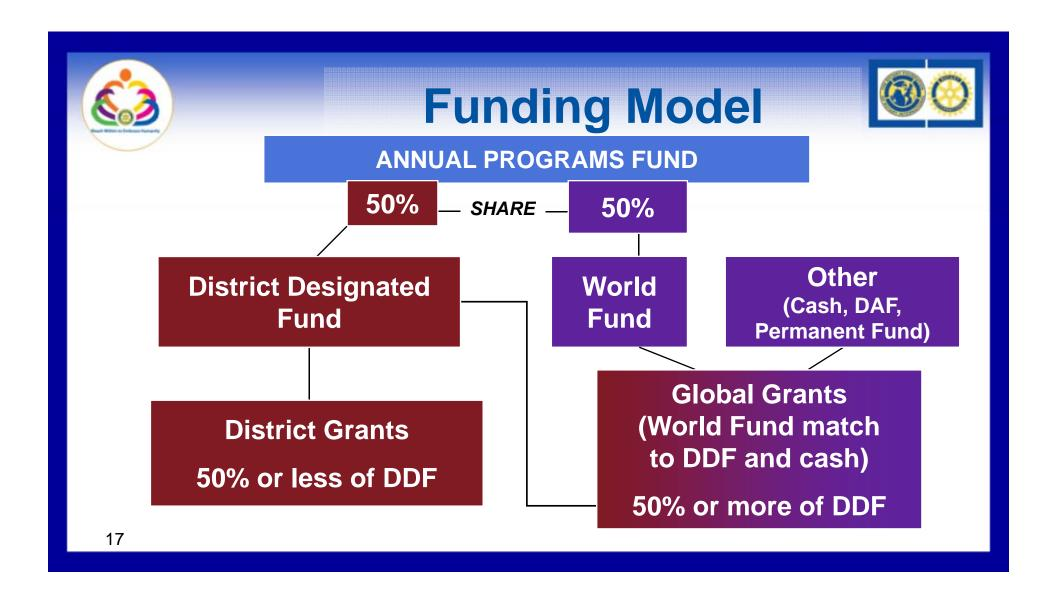







Annual Giving

- Annual Giving is the lifeblood for Foundation Programs
- Annual Giving split 50% World Fund, 50% District Designated Fund through SHARE
- Funds from Annual Giving available to districts 3 years after they are contributed.













Permanent Fund Goal US\$ 1 billion by 2025





FUTURE VISION: Preparing for time of change





2008-09 2009-10 2010-11 2011-12 2012-13 2013-14 Global **Pilot Districts Training and** implementaselects Implementation tion year year



Purpose of Future Vision Plan

- Simplify programs and processes
- Increase the impact of service efforts
- Offer program options to achieve goals
- Build a stronger sense of ownership
- Gain greater understanding of the Foundation's work
- Enhance public image





Future Vision Plan Goals

- 1. The plan simplifies Foundation programs.
- 2. The plan focuses Rotarian service efforts where they will have the greatest impact by addressing priority world needs that are relevant to Rotarians.
- 3. The plan offers funding options to help achieve both global and local goals.
- 4. The plan helps to increase the sense of ownership at the district and club levels by transferring more decisions to the districts.
- 5. Through the plan, we hope to advance understanding of the Foundation's work and enhance Rotary's public image.





District-Clubs Qualification

- Verify qualification through Member Access
- Ensure the MOU has been implemented and signed
- Qualify clubs
- Grant management seminar
 - At PETS, district assembly, or district conference
 - As separate meeting







Two Grant Types


- District grants
 - Block grants made to districts to support smaller projects locally and internationally
- Global grants
 - Support larger projects with sustainable, high-impact outcomes in six areas of focus





District Grants Business Cycle

- Spending plan
- Application
- Payment
- Reporting







Global Grants Business Cycle

- Proposal
- Application
- Payment
- Reporting







Foundation Information/Updates





The Rotary Foundation 2010 Financial Results

Revenues

\$322.8

Investment Earnings \$54.3

Contributions \$268.5

US\$(millions)

Increase in Net Assets \$96.2

Expenses

\$226.6

General Admin \$5.2

Fund Dev \$16.5

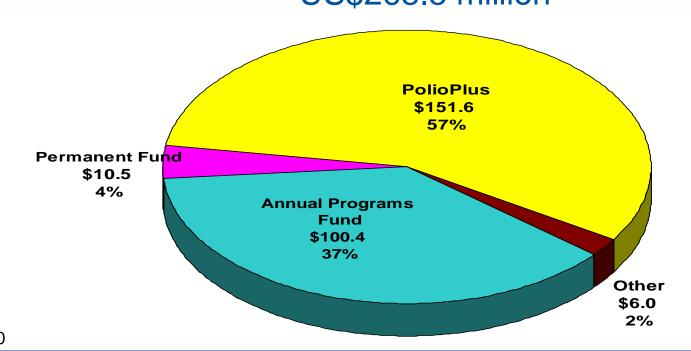
Program Ops \$17.9

Program Awards \$187.0





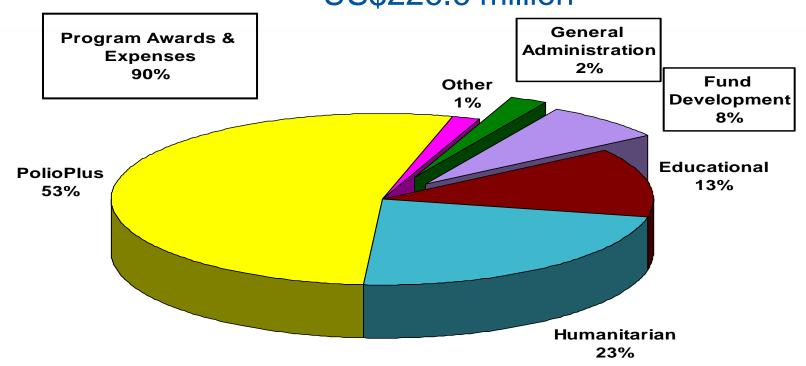
The Rotary Foundation 2009-10 Designation of Contributions US\$268.5 million







What the Foundation Spent in 2010 US\$226.6 million







Top Giving Countries for 2010-11.

| | ₹ank | Country | Rotarians | % of All Rotarians | Clubs | % of All Clubs | Annual Giving | Other Giving | Permanent Fund | Total Contributions | Annual Giving Per Capita |
|-----------|------|--------------------|-----------|-----------------------|-------|-------------------|---------------|--------------|-------------------|---------------------|--------------------------------|
| | 1 | United States | 353881 | 29% | 7850 | 23% | \$37.305.722 | \$60,636,226 | \$6.332.663 | \$104.274.611 | \$105,42 |
| | 2 | Japan | 88985 | 7% | 2301 | 7% | \$11.453.440 | \$3.332.334 | \$750.728 | \$15,536,502 | \$128,71 |
| 80 | 3 | Korea, Republic of | 57287 | 5% | 1493 | 4% | \$9.493.627 | \$954.499 | \$362.301 | \$10.810.427 | \$165,72 |
| | 4 | India | 106376 | 9% | 3023 | 9% | \$6.276.706 | \$3.732.166 | \$518.929 | \$10.527.801 | \$59,00 |
| | 5 | Canada | 26394 | 2% | 730 | 2% | \$3.554.034 | \$4.179.273 | \$516.069 | \$8.249.376 | \$134,65 |
| | 6 | Brazil | 53496 | 4% | 2345 | 7% | \$4.144.223 | \$2.247.128 | \$190.920 | \$6.582.271 | \$77,47 |
| | 7 | UK | 52930 | 4% | 1793 | 5% | \$3.036.697 | \$2.573.882 | \$683.963 | \$6.294.542 | \$57,37 |
| | 8 | Germany | 49523 | 4% | 979 | 3% | \$3.894,363 | \$2,336,978 | \$0 | \$6.231.341 | \$78,64 |
| | 9 | Australia | 32505 | 3% | 1137 | 3% | \$3.804.372 | \$2.050.686 | \$121.544 | \$5.976.602 | \$117,04 |
| | 10 | Taiwan | 19026 | 2% | 556 | 2% | \$3.683.026 | \$1.379.072 | \$838.200 | \$5,900.298 | \$193,58 |
| | 11 | Italy | 42557 | 4% | 792 | 2% | \$2.964.245 | \$1.680.455 | \$76.338 | \$4.721.038 | \$69,65 |
| | 12 | France | 33449 | 3% | 1052 | 3% | \$2.846.133 | \$1.372.223 | \$175.717 | \$4,394.073 | \$85,09 |
| | 13 | Mexico | 10455 | 1% | 570 | 2% | \$1.098.389 | \$644.723 | \$23.539 | \$1.766.651 | \$105,06 |
| | 14 | Netherlands | 19534 | 2% | 483 | 1% | \$785.423 | \$806.949 | \$0 | \$1.592.372 | \$40,21 |
| | 15 | Hong Kong | 1393 | 0% | 49 | 0% | \$380.968 | \$224.124 | \$953.003 | \$1.558.095 | \$273,49 |
| Q | 16 | Philippines | 20317 | 2% | 795 | 2% | \$1.256.446 | \$242.110 | \$12.650 | \$1.511.206 | \$61,84 |
| | 17 | Thailand | 6831 | 1% | 277 | 1% | \$837.905 | \$483.782 | \$37.585 | \$1.359.272 | \$122,66 |
| | 18 | Denmark | 11347 | 1% | 278 | 1% | \$330.667 | \$723.377 | \$1.061 | \$1.055.105 | \$29,14 |
| | 19 | Sweden | 28229 | 2% | 558 | 2% | \$468.928 | \$563.343 | \$9.033 | \$1.041.304 | \$16,61 |
| | 20 | Nigeria | 5422 | 0% | 236 | 1% | \$841.587 | \$144.537 | \$33.020 | \$1.019.144 | \$155,22 |
| _ | 21 | New Zealand | 9092 | 1% | 242 | 1% | \$689.549 | \$286.354 | \$37.143 | \$1.013.046 | \$75,84 |
| | 22 | Belgium | 9756 | 1% | 248 | 1% | \$523.175 | \$456.815 | \$14.493 | \$994.483 | \$53,63 |
| | 23 | Finland | 11405 | 1% | 301 | 1% | \$183.196 | \$625.124 | \$100 | \$808.420 | \$16,06 |
| | 24 | Austria | 6861 | 1% | 138 | 0% | \$369.319 | \$433.440 | \$1.000 | \$803.759 | \$53,83 |
| | 25 | Argentina | 11580 | 1% | 638 | 2% | \$544.754 | \$165.329 | \$7.198 | \$717.281 | \$47,04 |
| | 26 | Venezuela | 1923 | 0% | 100 | 0% | \$121.935 | \$51.087 | \$502.020 | \$675.042 | \$63,41 |
| | 27 | Norway | 12431 | 1% | 323 | 1% | \$347,362 | \$278.960 | \$4.000 | \$630.322 | \$27,94 |
| | 28 | South Africa | 4843 | 0% | 229 | 1% | \$419.437 | \$165.872 | \$39.498 | \$624.807 | \$86,61 |
| | 29 | Switzerland | 12001 | 1% | 208 | 1% | \$469.649 | \$147.946 | \$1.611 | | |
| 33 | 30 | Spain | 4649 | 0% | 203 | 1% | \$240.178 | \$317.382 | \$23.995 | | |
| | | Total 30 Countries | 1104478 | 92% | 29927 | 88% | \$102.365.455 | \$93,236,176 | \$12.268.321 | \$207.869.952 | |





District 2000



SHARE Contribution Detail

District: 2000 (LIECHTENSTEIN; (part of) SWITZERLAND)

Program Year: 2014 (2013-14) As of Date: 21-Oct-2011

| Rotar | ry Year: 2011 (2010- | 11) | Amount in US Dollars | | | | | | | | | | | |
|-------------------------------------|---------------------------------------|------------------|----------------------|------------------|-----------|-----------|------------------|------------------|------------------|------------------|------------------|------------------|------------------|------------|
| Entity | ID Description | <u>Jul</u> 10 | Aug 10 | <u>Sep</u> 10 | Oct 10 | Nov 10 | <u>Dec</u> 10 | <u>Jan</u> 11 | <u>Feb</u> 11 | <u>Mar</u> 11 | <u>Apr</u> 11 | <u>Mav</u> 11 | <u>Jun</u> 11 | YTD |
| Rotary | 76182 Zurich Belvoir International | 0.00 | 0.00 | 0.00 | 1,581.63 | 0.00 | 0.00 | 0.00 | 1,000.00 | 0.00 | 0.00 | 0.00 | 0.00 | 2,581.63 |
| Total for Rotary Year 2010-11 | | 8,868.19 | 9,267.35 | 8,195.24 | 59,128.34 | 37,535.73 | 21,543.46 | 2,091.84 | 6,000.00 | 11,368.43 | 10,128.06 | 6,180.31 | 19,516.37 | 199,823.32 |
| Total for District 2000 and PY 2014 | | 8,868.19 | 9,267.35 | 8,195.24 | 59,128.34 | 37,535.73 | 21,543.46 | 2,091.84 | 6,000.00 | 11,368.43 | 10,128.06 | 6,180.31 | 19,516.37 | 199,823.32 |

Distribution of Share Total

50% of Share Total to World Fund: \$99,911.66

50% of Share Total to District Designated Fund (DDF): \$99,911.66

\$99,991.66

\$99,991.66



TRF



"OUR FOUNDATION" "YOUR FOUNDATION"



For support today



To secure tomorrow







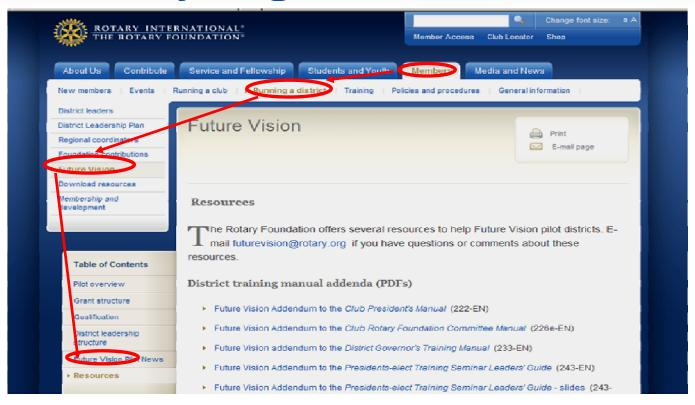
Future Vision Resources

- E-mail:
 - fvqualification@rotary.org
 - futurevision@rotary.org
- RI website:
 - www.rotary.org/en/fvdistrict





Rotary.org Resources





Member Access













Thank You!